## A PROGRAM FOR EXACT SYNTHESIS OF THREE-LEVEL NAND NETWORKS

## Marek A. Perkowski, Jiuling Liu\*,

Department of Electrical Engineering, Portland State University, P.O.Box 751, Portland, Oregon 97207,

Mr. Liu's research was partially funded by the IEEE/ACM Design Automation Award.

### ABSTRACT

The paper describes a program for exact minimization of three-level combinational functions from NAND (NOR) gates. This algorithm generalizes the well-known approaches of TANT synthesis in the following ways: the function is multi-output, it includes don't cares, any subset of variables can be available in only complemented form, or in both affirmative and comple-mented forms. The number of PP-implicants that can be used for exact minimum solution is reduced as a result of proving some theorems.

### 1 INTRODUCTION

Currently, the synthesis of PLA circuits (two level NOR/NOR structures) is well understood and several sophisticated and efficient algorithms for this task exist, including Espresso [2,29,30], Mini [12], Umini [4], McBoole, and other. Also, synthesis of multi-level networks composed of various kinds of logic gates becomes quickly a popular research area in which good and practically applicable results have been obtained [3,7,32,22]. Program MIS II from U.C. Berkeley is widely used for optimization of such networks. However, our own experi-ence with MIS II is that in many cases the optimal result, that can be found using a more sophisticated hand design method, is not generated, even by trying various design scripts and for relatively small circuits like single cells of iterative networks. Moreover, MIS II cannot be used for the synthesis of asynchronous Finite State Machines since it can not remove static hazards from the circuit.

It was proven in a recent paper by Tsutomu Sasao [33] that three levels of logic are enough to produce an optimal network for "most (statistically) of Boolean functions". This important result should, in our opinion, stimulate renewed interest in the design of circuits with three levels. One of the advantages of such circuits is that the theory of their design is quite close to the PLA minimization theory, so that all concepts and efficient algorithms recently introduced for two-level logic and used in the mentioned above programs can be easily modified for the three-level network synthesis as well. Next, it is a common practical experience in modern integrated VLSI design automation systems that, because of restricted abilities of macro-cell generators and placement/routing programs, the logic minimizers are needed for various logic design styles, including those other than PLA.

Three level networks (TLN) have the advantage that the TLN design for function f can never be worse than the corresponding PLA in terms of the number of gates and connections (gate inputs). Usually, the TLN design is better. It is faster and it also permits for better incorporating of fan-in and fan-out constraints than standard cell realizations of two-level logic corresponding to PLA. Three level networks are important from the speed optimization point of view, since three levels is the minimum number of logic levels necessary to realize an arbitrary logic function from inclusive gates (even PLA has three levels, including inverters). The algorithms for hazardless synthesis of such networks have been also proposed which makes them useful for the design of asynchronous state machines.

TLN networks that will be introduced in this paper are generalizations of the Three level And-Not Networks with True inputs (TANT) of McCluskey and Gimpel [16,10]. Several algorithms to minimize TANT networks have been published, and some of them have been realized as computer programs. The relevant papers by Mc Cluskey [16], Gimpel [10], Kulpa [14], Chakrabarti [15], Choudhury [6], Koh [13], Lee [15], Frackowiak [8], Vink [34,35], and Perkowski [18,19] are available. A closely related topic of negative gate network minimiza-tion is presented in [20,21]. In those papers only [35,18] deal with incompletely specified functions, only [18] discusses multioutput functions, and only [35,18] discuss the case in which certain variable inputs are available in both forms.

The algorithms described in this paper are not only more general than the above algorithms but are also more efficient than the published exact algorithms. In Vink's algorithm, the size of the function is essentially expanded by increasing of the number of variables avail-able in both forms, Also, additional permissible implicants (PP-implicants) are generated for those prime implicants that contain don't cares.

In this paper, we will present the program TLN-MINI for the multioutput, incompletely specified functions where any subset of input variables can be available in both affirmative and complemented forms, or only in one of them. The cost to be minimized is any weighted cost of a gate cost and connection cost, which is a more realistic assumption from the point of view of modern technologies than the gate cost used in most of the well-known papers.

The networks discussed below use NOR gates. When one wants to use NOR gates in the realization, the corresponding Boolean function f must be first transformed to its dual function  $f^D$ , to which next the presented methods can be used without modification. Finally, in the netlist created by TLN-MINI the symbols of NAND gates are replaced with the symbols of NOR gates.

It is assumed that a subset of variables is available in an affirmative form, the so called positive variables. Some subset of variables is available in a complemented form, the so called negative variables. The available literals are the literals that are available. For instance, if x is both a positive and negative variable then literals x and  $\overline{x}$  are available. The set of available literals is defined by the user as the input data to the program.

To simplify the explanation, in the sequel, we will explain first the basic method, in which only positive variables are available and a function is single output and completely specified. Next generalizations of this method are presented.

THE ALGORITHM FOR TANT NETWORK MINIMIZATION FOR COM-MENTELY SPECIFIED SINGLE OUTPUT FUNCTIONS WITHOUT COMPLE-

## 2.1. THE CONCEPTS, DEFINITIONS AND THEOREMS

The following example will illustrate how TANT optimization leads to network reduction.

Example 2.1.1. The function presented in the Karnaugh map from Fig. 2.1a can be minimized as the following Boolean expression:  $F = \vec{a} \ \vec{c} + \vec{a} \ \vec{a} + b \ \vec{a}$ . Its NAND-based PLA realization (so called PLA-expression) has 7 gates and 12 connections. We will say that the cost is (7, 12) - the gate cost is 7 and the connection cost is 12. In our algorithms the total costs, that can be any weighted sums of these two costs, will be minimized. The corresponding optimal expression for TANT network is  $FT = \overline{a} \cdot \overrightarrow{cd} + b \cdot \overrightarrow{d}$ , and can be realized by the network from Fig. 2.1b, which has one gate and one connection less than the previous realization

One can observe from the above example that in TANT networks the first level realizes a logical sum, the second realizes a product and the third one the negation of the variables' product. TANT network minimization problem consists in finding the Boolean expression that minimizes the total cost. It means that the synthesis method should minimize simultaneously the second and third levels.

Definition 2.1. An available kernel, K(P), (or simply a kernel) of a product of literals P is the product of those literals from P which belong to the set of available literals.

Example 2.1.2. Assuming that the available literals are  $a, b, \overline{c}$ , and  $\overline{d}$ , the available kernel of product abod is abo

Definition 2.2. The kernel k1 includes kernel k2, which is denoted by  $k1 \supseteq k2$ , when all the minterms that are covered by k2, are covered by k1 as well. A set of kernels K1 includes another set of kernels K2, which is denoted by  $K2 \subseteq K1$ , when  $(\forall k_i \in K2)(\exists k_j \in K1) [k_i \subseteq k_j]$  It is obvious that  $k2 \subseteq k1$  if and only if all the literals contained in k 1 are also contained in k 2.

Example 2.1.3. Kernel abcde  $\subseteq$  acd since the literals of the second kernel are all contained in the first kernel

Definition 2.3. The positive kernel of a product of literals is the product of those literals which are positive. Example 2.1.4. The positive kernel of  $ab\overline{c} \ \overline{d}$  is ab.

The kernel is a cube, so that definitions of cube calculus operations [2,3,7,12,29,30,31], such as sharp (#), absorption, and intersection are applicable to it. It can be seen from Definitions 2.1 and 2.3 that when all variables are available only in an

It can be seen in Definition 2.1 and z, if and z when an value of z is also a positive kernel. Definition 2.4. A permissible expression is a Boolean expression of form  $P = H \overline{T_1} \overline{T_2} \cdots \overline{T_m}$  where both H and  $T_i$  are available kernels. H is called the head of permissible expression and each  $T_i$  is called a tail kernel while each  $\overline{T_i}$  is called a tail factor. Definition 2.5. A permissible implicant (PP-implicant) of function f is a permissible

expression which implies f (covers a subset of rule minterms of f). Example 2.1.5. A Boolean expression b d is the prime implicant of the function from Example 2.1.1, and  $b \ \overline{d}$ ,  $b \ \overline{bd}$ ,  $b \ \overline{ad} \ \overline{c}$ ,  $b \ \overline{ad} \ \overline{cd}$  are some of PP-implicants of this function. Definition 2.5a. A head of a PP-implicant of function f is called the second level group.

The set of all second level groups is denoted by  $H_{f}$ . A tail kernel of a PP-implicant is called the **third level group**. The set of all third level groups is denoted by  $T_{f}$ . Example 2.1.6. For the TANT network of the function *f* from Example 2.1.1, realized in Fig.

2.1b, products b, and 1 are the second level groups, while products a, b, and cd are the third level groups. 1 is the head of the PP-implicant  $\overline{a} \ \overline{c}$ .

Definition 2.6. A permissible realization for function f is the inclusive sum of the set of PP-implicants which cover all minterms of the function. An optimal permissible realization for function f, denoted by OPR(f), is such a permissible realization that its corresponding TANT network has the minimum total cost.

Definition 2.7. A prime permissible implicant,  $pp_{r}$ -implicant for short, is a permissible implicant that is not included in a prime implicant and if a tail factor is removed from it then the resulting expression is no longer a PP-implicant. The set of all  $pp_{r}$ -implicants is denoted by PP<sub>f</sub>

Example 2.1.7. For function f from Example 2.1.1:

 $PP_{f} = \{\overline{a}, \overline{c}, \overline{a}, \overline{d}, \overline{a}, \overline{cd}, b, \overline{d}, b, \overline{a}, \overline{cd}, b, \overline{ad}, \overline{cd}, b, \overline{abd}, b, \overline{ab}, \overline{cd}, b, \overline{abd}, b, \overline{abd}, \overline{b}, \overline{abd}, b, \overline{abd}, \overline{b}, \overline{$ 

Definition 2.8. A principal **PP-implicant**,  $p_{c}$ -implicant for short, is such a  $p_{f}$ -implicant that its tail kernels do not contain variables from its head. The set of all  $p_{cf}$ -implicants is denoted by  $PC_f$ . Example 2.1.8. For function f from Example 2.1.1:

 $PC_{f} = \{\overline{a} \ \overline{c}, \ \overline{a} \ \overline{d}, a \ \overline{cd}, b \ \overline{d}, b \ \overline{a} \ \overline{cd}, b \ \overline{ad} \ \overline{cd}\}.$ 

Theorem 2.1. The tail kernels of a mp\_-implicant are included in all the tail kernels of pc\_implicants included in this  $mp_f$ -implicant. Example 2.1.9. For function f from Example 2.1.1:  $M_f = (\vec{a} \ \vec{cd}, b \ \vec{ad} \ \vec{cd})$ .

The tail kernels ad and cd of a  $mp_r$  implicant b  $\overline{ad} \ \overline{cd}$  are included in the tail kernel d of the  $pc_r$  implicant b  $\overline{d}$ . They are also included in the tail kernels a and cd of b  $\overline{a} \ \overline{cd}$ .

 $p_{C_{f}}$  implicant b a. They are also included in the fail series a and ca of b a ca. Definition 2.10. An augmented  $p_{C_{f}}$  implicant,  $p_{C_{f}}$  implicant for short, is such a  $p_{F_{f}}$ implicant that it is not a  $p_{C_{f}}$  implicant. The set of all  $a_{P_{f}}$  implicants is denoted by  $AP_{f}$ . Example 2.1.10. For function f from Example 2.1.1:  $AP_{f} = \{b \ ba \ bc \ d, b \ bc \ d, b \ ba \ bc \ d, b \ ab \ bc \ d.$ Definition 2.11. A necessary  $a_{P_{f}}$  implicant,  $a_{F}$  implicant for short, is such a  $a_{P_{f}}$  implicant

bining that all of is tail factors can be shared by other  $pp_{-}$  implicants of a different head. The set of all  $na_{p-}$  implicants is denoted by  $NA_{p-}$ . An unnecessary  $ap_{-}$  implicant is the  $ap_{-}$  implicant which is not an  $na_{-}$  implicant. It is called an  $una_{p-}$  implicant. Theorem 2.2. If the  $una_{-}$  implicant is not selected to an exact OPR(f) then at least one exact

optimum solution is not lost.

CH2868-8/90/0000-1118\$1.00 © 1990 IEEE

Example 2.1.11. For function f from Example 2.1.1:  $NA_f = \phi$ .

Definition 2.12. A necessary  $pp_j$  implicant,  $np_j$  implicant for short, is such a  $pp_j$ -implicant that is not a  $und_j$ -implicant. The set of all  $np_j$ -implicants is denoted by  $N_f$ . From Definitions 2.7, 2.8, 2.10, 2.11 and 2.12 one can conclude that  $N_f = PC_f \cup NA_f$ .

Then exit theorem results directly from the property  $A \overline{B} = A \overline{AB}$  and the definitions of  $pc_{f''}$ .

implicants and nac-implicants. Theorem 2.3. Every ap\_ implicant can be generated from a PP-implicant by addition of cer-

tain variables contained in its head to a subset of its tail kernels. Theorem 2.4. The kernels of all prime implicants of function f are sufficient as the heads of

the ppf-implicants. **Example 2.1.13.** The prime implicants of function f from Example 2.1.1 are:  $\{\overline{a} \ \overline{c}, \overline{a} \ \overline{d}, b \ \overline{d}\}$ . The heads of these implicants are  $\{1, b\}$  which are the heads of the  $pp_{f}$  implicants from Example 2.1.7.

**Theorem 2.5.** The kernels of all prime implicants of function  $\overline{f}$  (the complement of function

f) are sufficient as tail kernels of the  $mp_f$ -implicants of f. Example 2.1.14. Prime implicants of the complement of function f from Example 2.1.1 are  $(a \ b, ad, cd)$ . The heads of these implicants are  $\{a, ad, cd\}$  which are tail kernels of the mp\_-implicants from Example 2.1.9.

### 2.2. THE ALGORITHMS FOR THE MINIMIZATION

The algorithm is divided into two parts. In the first stage the set  $N_f$  for function f is found. Then the optimal permissible expressions OPR(f) are generated from it. In the second stage the existing set covering algorithm is adapted by making only small modification to the way how the cost function is calculated. For the reason of explanation, the algorithms given below are simplified: for instance in reality the steps 3 and 4 of Algorithm 2.2 are done concurrently to improve efficiency.

### 2.2.1. THE ALGORITHMS FOR THE SET N<sub>c</sub> GENERATION

- Algorithm 2.1. Generation of set  $N_f$  of implicants
- Using Algorithm 2.2 generate the set  $M_f$  of maximal implicants. 1
- 2 Using Algorithm 2.3 generate the set PCf of principal implicants.
- 3. Using Algorithm 2.4 generate the set  $N_f$  of necessary implicants.
- Algorithm 2.2. Generation of set  $M_{\ell}$  of maximal implicants.
- Generate the set of all prime implicants of function f. 1
- 2. Find all positive kernels of all the prime implicants generated in step 1, put them in set H<sub>f</sub>.
- 3. If necessary, calculate the complement  $\overline{f}$  (see [36]). Generate the set of all prime impli-
- cants of f. Find all positive kernels of all the prime implicants found in step 3, put them in set  $T_f$ . 4
- Select one element H from set  $H_f$  as the head and delete the variables contained in this 5. head from each element in  $T_f$ , creating a new set  $T_f$ .
- Using Algorithm 2.5 generate an  $mp_f$ -implicant that has head H and put it to set  $M_f$ . 6
- Repeat steps 5 and 6 until all the elements in  $H_f$  have been selected.
- Algorithm 2.3. Generation of set  $PC_f$  of principal implicants.
- Copy set  $M_f$  to  $PC_f$ . 1.
- Select an mp\_-implicant from Mf. 2.
- Make one possible combinational deletion of variables from one of its tail kernels. 3.
- Check whether the new permissible expression with deleted tail kernels is still a  $pp_{f}$ 4 implicant. If yes, append this new ppf-implicant to set PCf.
- Repeat steps 2 and 3 until all the possible combinational deletions of variables from all 5. tail kernels have been applied (this is a tree search process with backtracking).
- Repeat steps 2 to 4 until all the  $mp_f$ -implicants in  $M_f$  have been processed. 6.
- Algorithm 2.4. Generation of set  $N_f$  of necessary implicants.
- Select one pcf-implicant from PCf.
- Make one possible combinational addition of variables contained in its head to a subset 2. of its tail kernels in order to create a new candidate for a np\_ implicant to Nf.
- Using Algorithm 2.6 check each tail factor with added variables TA to see if it could be 3. shared by other  $np_f$ -implicants. If yes, append this new  $np_f$ -implicant to  $N_f$ .
- Repeat steps 2 and 3 until all the possible combinational additions of variables have 4 been applied.
- Repeat steps I to 4 until all the pcf-implicants from PCf have been processed. 5
- Algorithm 2.5. Generation of the set of  $mp_f$ -implicants that have head H.
- Find the set Z, which consists of those false minterms that are covered by the head H. It 1 is done by an intersection operation of the head H with the set of all false minterms.
- Copy Z to ZC. 2.
- 3 Select one false minterm from set Z.
- Select one tail kernel from those created in Algorithm 2.2. 4
- Using intersection operation, verify if this kernel covers the selected false minterm. If 5. no, repeat steps 3-5
- Using sharp operation remove the false minterms covered by this tail kernel from the 6 set ZC
- Repeat steps 3 to 6 until ZC becomes empty.
- Select another set of tail kernels which also covers all the false minterms in Z. Repeat 8. steps 2 to 7 until all such selections have been tried.
- Select one of the sets created above that contains most variables in its tail kernels. Combine the selected head with the complements of the tail kernels to generate an mpr-implicant. Return it as the value.

Algorithm 2.6. Checking the augmented tail factor.

Select one of the already generated  $np_{r}$ -implicants from  $N_{f}$ , NP 1, which has the head different from those selected before. If all the already generated  $np_{r}$ -implicants from 1.  $N_f$  have been processed, end the check and return the 'no' signal.

- Compare the tail factors of NP1 with the checked tail factor TA to see if there is one equal to it. If yes, end the check and return 'yes' signal.
- 3 Compare the tail kernels of NP1 with the checked kernel TA to see if there is one which includes it. If no, repeat steps 1 and 2, otherwise go to the next step.
- Delete all the variables contained in the tail kernel found in step 3 from the checked 4. factor TA.
- Check if the head of the selected  $np_r$ -implicant contains all the remaining variables left. If no, repeat steps 1 to 4, otherwise return the 'yes' signal and go to the next step. 5.
- Copy the selected npr-implicant and replace the tail factor found in step 3 with the 6 checked tail factor to create a new  $np_{f}$ -implicant if it does not exist.

### 2.2.2. THE ALGORITHM FOR FINDING OPR FROM THE SET Ne

Since the OPR(f) is found from the set of existing  $np_f$ -implicants, our search model is that of the covering table [23,24,30] rather than the covering-closure table [34,35,1,10]. Preparation of data for this stage requires specifying column factors and row factors for the searching table as well as specifying a proper cost function for this particular case. The column factors and row factors for this problem are the minterms and np\_-implicants, respectively. The standard cost function for state-space search is fc = c(n) + p(n), where c(n) for the covering problem is the total cost of row factors already applied, and p(n) is a prediction of the cost of other row factors still needed to cover the remaining columns. The cost of a single row factor is the cost of circuit realization for its corresponding  $n_{P}$ -implicant. Realization of each  $np_{-}$  implicant should have gates for the tail factors as well as a gate to realize the logic product of the head and all the tail factors. A gate should be always counted for each tail factor that is not shared. For a shared tail factor the gate should be counted only once for all the factors that share it. The connection cost for the second level is the number of tail factors plus the number of the variables contained in the head. The connection cost for the third level group is the total sum of numbers of variables contained in each tail kernel. The number of the third level connections for the shared tail factors should be also counted only once. The cost of TANT network should include also the cost of the first level group, that is: one gate to realize the logical sum and the connections to this gate. The prediction of the cost p(n) in current algorithm is very simple - just one gate and two connections are added to the p(t) in curve against so that p(t) = p(t) is a single so that p(t) = p(t) is a single so that p(t) = p(t) is a single p(t) = p(t) in p(t) = p(t). These ideas applied for this node and this is the least possible cost of a single p(t)-implicant. These ideas were used to create the algorithm for the cost function

### Algorithm 2.7.

Evaluation of the cost of the node in the state-space for the OPR covering problem.

- Count one gate for the first level gate cost. Count the number of the  $np_{f}$ -implicants already applied as the connection cost for this gate. 1.
- Select one of the  $np_{r}$ -implicants already applied and evaluate its cost using Algorithm 2.8. Add the cost of this selected  $np_{r}$ -implicant to the cost already evaluated. 2
- 3. Repeat step 2 until all the applied nprimplicants have been evaluated.
- If it is not a solution node, add one gate and two connections to the cost evaluated 4. above,

# Algorithm 2.8. Evaluation of the cost of applied npf-implicants in a node.

- Count one gate for the realization of the logical product in the second level gate. Count 1. the number of variables contained in head and the number of tail factors as the connection cost for this gate.
- For each tail factor check if it is also contained in the npf-implicant already evaluated for the current node. If no, count one gate for the third level gate and count the number of the variables contained in this tail kernel as the connection cost of this gate.

## 3. THE ALGORITHMS FOR THE FUNCTION OF NOT ONLY AFFIRMATIVE VARIABLES

### 3.1. THE ALGORITHM FOR THE FUNCTION OF SOME VARIABLES IN ONLY COMPLEMENTED FORM

Certain transformation should be first performed for a function in which some variables are available only in a complemented form: those variables that are only in a complemented form are replaced with new variables available only in affirmative form. It will be illustrated by the following example

**Example 3.1.1.** For the function from Fig. 3.1a the PLA-expression is:  $f = \overline{b} \ \overline{c} + d \ \overline{a} \ \overline{b} + b \ \overline{a} \ \overline{d}$ . If variable *b* is available only in the complemented form, a new variable  $u = \overline{b}$  is introduced. After replacing b with  $\overline{u}$  the function is transformed to a new form from Fig. 3.1b where the variables a, u, c, d are all available in the affirmative form. For this new function all the algorithms from this section can be directly applied. The OPR(f) is found:

# $f = \overline{a} \ \overline{d} \ \overline{uc} + u \ \overline{uc} + u \ d \ \overline{a} \, .$

Next by substituting the original variable b for  $\overline{u}$  and  $\overline{b}$  for u, one gets the OPR with original variables:

# $f = \overline{a} \ \overline{d} \ \overline{\overline{b} \ c} + \overline{b} \ \overline{\overline{b} \ c} + d \ \overline{b} \ \overline{a}$ (Fig. 3.1c).

From the above example the algorithm for the function with some variables available only in complemented form can be found, as the following modification to the algorithms from se tion 2.2

Modification 3.1. For the function of some variables available only in a complemented form the Algorithm 2.1 should start with the following step: 0.

Transform the function to a new function, of only affirmative input variables, by replacing the negative variables with new affirmative variables.

Also, after the OPR is found the following step is executed:

\*\*. Substitute original complemented form variables to the corresponding replacement variables in the OPR found from the set covering problem to get the OPR for the original function.

## 3.2. THE ALGORITHM FOR THE FUNCTION OF SOME VARIABLES AVAIL-ABLE IN BOTH AFFIRMATIVE AND COMPLEMENTED FORMS

The algorithms for the function of only affirmative variables can be adopted for the function of some variables available in both forms, when the following modification is introduced.

Modification 3.2. In the searching process for the OPR step 1 in Algorithm 2.8 should be modified as follows:

1A. Check for each tail kernel if it contains only one variable and this variable is available in both forms. If yes, count no cost for this tail factor. Otherwise check if this tail factor is also contained in the np<sub>r</sub>-implicant already evaluated for the current node. If no, count one gate for the third network level gate and count the number of the variables contained in this tail kernel as the connection cost for this gate.

Another modification is to do all processing for available kernels instead of positive kernels.

### 4. THE ALGORITHM FOR THE INCOMPLETELY SPECIFIED FUNCTION

For the function containing don't cares, the OPR can not always be found among the implicants of the  $N_f$  set defined by Definition 2.12. This can be illustrated by the following example.

Example 4.1. For the function from Fig. 4.1 the corresponding set  $N_f$  can be found according to the algorithms for the function without don't cares:  $N_f = \{\overline{a} \ \overline{b} \ \overline{c}, \overline{c} \ \overline{d}, \overline{a} \ \overline{c} \ \overline{b} \ \overline{d}, \overline{a} \ \overline{d}\}$ . The *OPR* found from this  $N_f$  is  $f = \overline{a} \ \overline{c} \ \overline{b} \ \overline{d} + a \ \overline{d}$ . If the don't cares are treated in this functions as false minterms, another form of *OPR* can be generated with the same algorithms:  $f = \overline{a} \ \overline{c} \ \overline{b} \ \overline{d} + ab \ \overline{bd}$ . The cost of the second expression is one gate less than that of the first one. In the second expression, however, the item  $ab \ \overline{bd} \ \overline{s}$  is or a  $p_f$ -implicant defined in Definition 2.7, since it is included in the prime implicant  $\overline{d}$ . We call this item an additional implicant implicants should be generated in order to find *OPR*. The generation of additional implicants is actually the generation of additional heads.

Definition 4.1. An additional head is the kernel of an implicant being included in certain prime implicant.

Example 4.2. The additional heads for the function f from Example 4.1 are  $\{ab, ac, abc\}$  which are the kernels of  $ab \ \overline{d}$ ,  $ac \ \overline{d}$  and  $abc \ \overline{d}$ , respectively. All these implicants are included in prime implicant  $a \ \overline{d}$ .

Definition 4.2. A separate minterm included in a prime implicant is such a minterm that its kernel is not included in a kernel of any other minterm that is covered by the same prime implicant.

Example 4.3. For minterms included in the prime implicant a of the function f from Fig. 4.2a, the separate minterms are ad and abc.

**Theorem 4.1.** It can be proven that no additional head need to be generated for an  $np_{f^{-1}}$  implicant, if one of the following conditions is satisfied for the  $pp_{f^{-1}}$  implicant:

- 1. It is included in a prime implicant that contains no don't cares.
- 2. It is included in a prime implicant which has no tail factors.
- It is included in a prime implicant which has the same head as one of the minterms included in this prime implicant.
- It is included in a prime implicant in which the number of separate minterms included in this prime implicant exceeds the number of the tail factors of the pp<sub>f</sub>-implicant.
- It contains only don't cares.

**Example 4.4.** No additional heads should be generated for implicants covered by the prime implicant a of function f from Fig. 4.2a. No additional heads should be generated for implicants covered by the prime implicant  $a \overline{d}$  of the functions from Fig. 4.2b, c, d, since:

- 1. The prime implicant  $a\overline{d}$  in (b) contains no don't cares.
- 2. The prime implicant  $a\overline{d}$  in (c) has the same head as the separate minterm  $a\ \overline{b}\ \overline{c}\ \overline{d}$  included in it.
- The number of separate minterms covered by the prime implicant ad in (d), which is two, exceeds the number of its tail factors, which is one.
- Therefore, using the following modifications the algorithm for completely specified functions can be adopted for incompletely specified functions.

Modification 4.1. The modification of step 2 in Algorithm 2.2 for incompletely specified functions looks like this:

2A. Select positive kernels of all the prime implicants found in step 1. Combine these kernels with additional heads generated by Algorithm 4.1 to form set  $H_f$ .

- Algorithm 4.1. Generation of additional heads.
- 1. Select a prime implicant of the function.
- Check if the selected implicant contains don't cares. If no, repeat step 1. Otherwise go to the next step.
- 3. Generate true minterms contained in the selected implicant.
- 4. Generate separate true minterms from those found in step 3.
- Check if the number of separate minterms exceeds the number of tail factors of the selected prime implicant. If yes, go to step 1.
- Check if there is a separate minterm which has the same head as the selected implicant. If yes, go to step 1.
- Using Algorithm 4.2 generate the heads of the implicants covered by the selected implicant and put them in the set of additional heads.
- 8. Repeat steps 1 to 7 until all the prime implicants have been processed.
- Algorithm 4.2.

# Generation of heads of implicants covered by a selected prime implicant.

- Select a separate true minterm covered by the selected prime implicant and generate its kernel.
- Generate the kernels of the true minterms or don't cares that are covered by the selected prime implicant, which either include the kernel found in step 1 or are included in it. Put these kernels in the set of additional heads.
- 3. Repeat steps 1 and 2 until all the separate true minterms have been processed

## 5. THE ALGORITHM FOR THE MULTIOUTPUT FUNCTIONS

For a multi-output function, the function corresponding to a single output will be called the subfunction for this output. The OPR for total output will always be the accumulation of OPRs for each subfunction. This can be illustrated by the following example.

## Example 5.1. The subfunctions $f^1$ , $f^2$ , and $f^3$ of a three-output function f are:

 $f^1(a,b,c,d) = \sum (0,1,2,4,5,6,12,14), \ f^2(a,b,c,d) = \sum (2,6,8,10,12,14), \ f^3(a,b,c,d) = \sum (0,1,4,5,8,10).$ 

The OPRs for each separate subfunction are:

 $f^1 = \overline{a} \ \overline{cd} + b \ \overline{d}, \qquad f^2 = a \ \overline{d} + c \ \overline{cd}, \qquad f^3 = \overline{a} \ \overline{c} + a \ \overline{b} \ \overline{d} \ .$ 

The TANT network has cost (14, 24). If one changes the permissible expressions for f l and f 2 to another form:

 $\vec{a} = \vec{a} \ \vec{c} + c \ \vec{a} \ \vec{d} + ab \ \vec{d}, f^2 = ab \ \vec{d} + c \ \vec{a} \ \vec{d} + a \ \vec{b} \ \vec{d},$ 

the TANT network of cost (11, 23) is found.

Comparing the two networks we find that the cost is reduced because of the existance of some implicants which can be shared by several subfunctions. Sometimes the commonly shared implicant is not an  $pp_{-}$ implicant for all the subfunctions, such as  $c\bar{ad}$  in Example 5.1. Therefore the  $pp_{-}$ implicants cannot be created in the generation of  $N_f$  for each subfunctions with algorithms for single output function. We noticed that the commonly shared implicants contain the minterms which are commonly contained by the subfunctions sharing them. By intersection of sets of minterms of different subfunctions one can easily find their commonly contained minterms. Then this set of minterms can be treated as the minterms of a new independent function, and the new set  $N_f$  contains the commonly shared implicants of the above intersection of subfunctions.

The algorithm for the multioutput function is based on the above ideas. With the modification given below the algorithms for the single output function can be applied to the multioutput function as well. Before doing this the definition helpful for understanding this modification will be formulated.

**Definition 5.1.** For the multioutput function  $f = (f^1, f^2, \dots, f^n)$ , (m is the number of outputs) the *component function* is defined as a Boolean product of a subset of single output subfunctions:  $f = \bigcap_{i \in I} f^i$ , where  $I \subseteq \{1, 2, \dots, m\}$ .

## Modification 5.1.

5

The Algorithm 2.1 should be modified for the multioutput function as follows.

The generation of  $N_f$  can be done by:

- 1. Generate component function f.
- Generate M<sub>f</sub> with Algorithm 2.2.
- 3. Generate PC<sub>f</sub> with Algorithm 2.3.
- 4. Generate Nf with Algorithm 2.4 and copy it to Nf.
  - Check if all the component functions have been generated. If no, repeat steps 1 to 4.

When next the covering problem is formulated, the columns of the covering table are the minterms of all subfunctions. For the function from Example 5.1 there should be 20 columns in the covering table, since the total number of minterms in all subfunctions is 20.

#### 6. CONCLUSION AND CURRENT WORK

Program TLN-MINI was written in FORTRAN 77 for VAX-11/780. It takes much less time to generate  $N_f$  than to select from it the OPR(f). This is because in the generation most of executions are bitwise operation among memory words, while the cube array of the function is transferred to a vector in memory. In this vector each symbol of the array is represented with only two bits. TLN-MINI has been tried on many Boolean functions, and yielded always correct results. For functions with complemented variables the solutions were always exact. For multi-output functions the number of PP-implicants grows so fast that the exact variant of algorithm is not practical to use for more than 10 total input/output variables.

Presently we are working on improving its applicability [27], however, at the price of sacrifying its exactness. First, subminimal implicants [23,17] and reduced OFF-cubes will be used instead minterms and false minterms, respectively. Then, better cube calculus algorithms for complementation, tautology, supercube, overexpanded cube, disjoint sharp and other will be used [23].

We used several possible layout styles [27] to implement TLN networks: Three-level NOR/NOR/NOR PLA (called 3PLA); Nor-based Weinberger layout; AND/OR/INVERTbased Weinberger layout; a single NOR plane of a PLA with feedback connections (as in [33]); OCT tools-based layout from Missispi State Library, obtained after providing MIS II with the results of TLN-MIN. With some of those tools we are able to investigate the influence of the number of gates in each level on the shape and size of the layout cell. The user can affect the layout's shape as well [27].

We are working also on another related topics: design of TLN network, free from any kind of static or dynamic hazard [27]; incorporating of fan-in and fan-out constraints [27]; efficient methods to solve covering/closure probelms (35.34, 124); merging the ideas of TLN design and Exclusive Sum of Products (ESOP) design [11,26,25] into a new concept of *Three Level NORIEXORINOT Networks* that have inverters in levels 1 and 5, and NOR and EXOR gates in levels 2, 3, and 4.

## 7. REFERENCES.

[1] Biswas, N.N., "Implication Trees in the Minimization of Incompletely Specified Sequential Machines", Int. J. Electron., (GB), No. 2, pp. 291-298, August 1983. [2] Brayton, R.K., Hachtel, G.D., McMullen, C.T., and A.L. Sangiovanni-Vincentelli. Logic Minimization Algorithms for VLSI Synthesis, Boston, MA, Kluwer, 1984. [3] Brayton, R.K., Camposano, R., De Micheli, G., Otten, R.H.J.M., and J. Van Eijndhoven, "The Yorktown Silicon Compiler System", Chapter 7 in Gajski, D., (ed), Silicon Compilation, 1987. [4] Cresielski, MJ, Yang, S., and M.A. Perkowski: "Multiple-Valued Minimization Based on Graph Coloring", Proc. International Conference on Computer Design: VLSI in Computers, ICCD'89, October 1989. [5] Chakrabarti, K.K., Choudhury, A.K., and M.S. Basu, "Complementary Function Approach to the Synthesis of Three-Level NAND Network", IEEE Trans. on Comput., Vol. C-19, pp. 509-514, June 1970. [6] Choudhury, A.K., Chakrabarti, K.K., and D. Sharma, "Some Studies on the Problem of Three-level NAND Network", IEE on Compilation of hazardless TANT networks", IEEE Trans. on Comp. Vol., C-21., No. 10, pp. 1099-1108, Oct. 1972. [9] Garey, M.R., and D.S. Johnson, "Computers and Intractability. A Guide to the Theory of NP-Completeness." W.H. Freeeman and Company, San Francisco 1979. [10] Gimpel, J.F., "The Minimization of TANT Networks", IEEE TEC, Vol. EC-16, pp. 18-38, February 1967. [11]

Helliwell, M., and M.A. Perkowski, "A Fast Algorithm to Minimize Multi-Output Mixed-Polarity Generalized Reed-Muller Forms", Proceedings of 25-th Design Automation Conference, Anaheim, CA, paper 28.2, pp. 427-432, June 1988. [12] SJ. Hong, R.G. Cain, and D.L. Ostapko, "MINI: A heuristic approach for logic minimization", IBM J. Res. Develop., Vol. 18, pp. 443 - 458, Sept. 1974. [13] Koh, K.S., "A Minimization Technique for TANT Networks", IEEE Trans. on Comp., January 1971, pp. 105-107. [14] Kulpa, Z., "Synthesis of Quasi-Minimal Logic Circuits of Many Variables with use of NAND and NOR gates", M.Sc. Thesis, Institute of Automatic Control, Warsaw Technical University, 1970. [15] Lee, H-P.S., "An Algorithm for Minimal TANT Network Generation", IEEE Trans. on Comp. Vol. C-27, No. 12, Dec. 1978, pp. 1202-1206. [16] McCluskey, E.J. Jr., "Introduction to the Theory of Switching Circuit", McGrav-Hill, 1965. [17] Nguyen, L., Perkowski, M., and N.B. Goldstein, "PALMINI - Fast Boolean Minimizer for Personal Computers", Proc. 24th Design Automation Conference, June 28-July 1, 1987, Miami, Florida, Paper 33.3. [18] Perkowski, M.A., "Synthesis of multioutput three level NAND networks", Proc. of the Seminar on Computer Vancence and Parkowski, January 1970, 1987, Miami, Florida, Paper 33.3. Helliwell, M., and M.A. Perkowski, "A Fast Algorithm to Minimize Multi-Output Mixed-M.A., "Synthesis of multioutput three level NAND networks", Proc. of the Seminar on Com-puter Aided Design, Budapest, 3-5 November 1976, pp.238-265. [19] Perkowski, M.A., "An example of heuristic programming application in the three-level combinational logic design", Proceedings of the 3rd Symposium on Heuristic Methods, Polish Cybernetical Society War-Storenary of the 9rd Symposium of the interfacts i obside Specific and Specific ming Approach to the Design of Two-Level Networks with Negative Gates", International Workshop on Logic Synthesis, Research Triangle Park, North Carolina, May 12 - 15, 1987. [22] Perkowski, M.A., Ming, L.J., and A. Wieclawski, "An Expert System for Optimization of Multi-Level Logic", IASTED Conference, Applied Simulation and Modeling, ASM '87, Santa Barbara, CA, May 26 - 29, 1987. [23] Perkowski, M.A., Wu, P., and K. Pirkl, "KUAI-EXACT: A New Approach for Multi-Valued Logic Minimization in VLSI Synthesis", Proc. EXACT: A New Approach for Multi-Valued Logic Minimization in VLSI Synthesis", Proc. 1989 IScAS - International Symposium on Circuits and Systems, May 9-11, 1989. [24] Per-kowski, M.A., Liu, J., and J.E. Brown, "Quick Software Prototyping: CAD Design of Digital CAD Algorithms". In "Progress in Computer Aided VLSI Design" (G. Zobrist, editor), Ablex Publishing Corp. 1989. [25] Perkowski, M.A., Helliwell, M., and P. Wu, "Minimization of Multiple-Valued Input, Multi-Output Generalized Reed Multer Forms", Proc. International Symposium on Multi-Valued Logic, May 1989, People Republic of China. [26] Perkowski, M.A., and M. Chrzanowska-Jeske: "An Exact Algorithm to Minimize Mixed-Radix Exclusive Sum of Berchaust for Jonesmentary Sarsetided Boolene Eventione", Proc. International Suns of Products for Incompletely Special Augustania of Minimuze Mukeu-Raub Exclusive Suns of Products for Incompletely Special Boolean Functions", *Proc. International Sympo-*sium on Circuits and Systems, 1990. [27] Perkowski, M.A., "Fast Algorithm for Synthesis of Three-Level NOR Networks with Constraints", *Report, Dept. EE.*, PSU, 1990. [28] Per-kowski, M.A., "Minimization of Limited-Level NOR/EXOR/NOT Networks with Constraints", Report, Dept. EE., PSU, 1990. [29] Rudell, R.L., and A.L. Sangiovanni-Vincentelli, "ESPRESSO-MV: algorithms for multiple-valued logic minimization, Proc. IEEE Custom Integrated Circuits Conf., 1985. [30] Rudell, R.L., and A.L. Sangiovanni-Vincentelli, "Exact Integrated Circuits Conf., 1965. [50] Rudein, R.L., and A.L. Sangiovanne vincement, Exact minimization of multiple-valued functions for PLA optimization?, ICCAD-86, Nov. 1986. [31] Sasao, T., "An algorithm to derive the complement of a binary function with multiple-valued inputs," IEEE Trans. on Comp., Vol. C-34, pp. 131 - 140, Febr. 1985. [32] Sasao, T., "MACDAS: Multi-level AND-OR circuit synthesis using two-variable function generators", 23-rd Design Automation Conference, Las Vegas, pp. 86-93, June 1986. [33] Sasao, T., "On the Complexity of Threa Logal Logic Circuits", Plane Integrational Workbear et al. 2016. [6] April 2017. the Complexity of Three-Level Logic Circuits", Proc. International Workshop of Logic Synthesis, MCNC, ACM SIGDA, May 23-26 1989, paper 10.2. [34] Vink, H.A., Van Dolder B., and J. AI, "Reduction of CC-tables Using Multiple Implication", Trans. on Comp., Vol. C-27, No. 10, October 1978. [35] Vink, H.A., "Minimal TANT Networks of Functions with Don't Care's and Some Complemented Input Variables", *IEEE Trans. Comp.*, Vol. C-27, No. 11., November 1978.

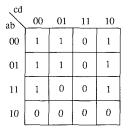


Figure 2.1a. Boolean Function to Example 2.1. The Karnaugh map,

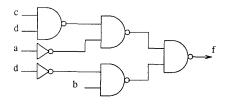
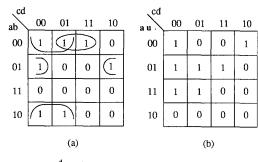
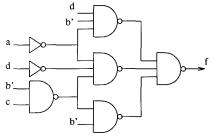

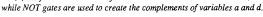


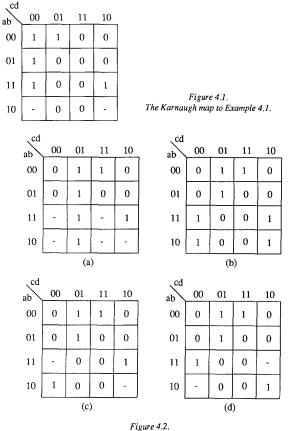
Figure 2.1b. Boolean Function to Example 2.1. TANT network which assumes that only positive literals are available.











The Karnaugh maps to Example 4.4.