# **Solving Linear Systems of Equations**

Gerald Recktenwald Portland State University Mechanical Engineering Department gerry@me.pdx.edu These slides are a supplement to the book Numerical Methods with MATLAB: Implementations and Applications, by Gerald W. Recktenwald,  $\odot$  2000–2006, Prentice-Hall, Upper Saddle River, NJ. These slides are copyright  $\odot$  2000–2006 Gerald W. Recktenwald. The PDF version of these slides may be downloaded or stored or printed only for noncommercial, educational use. The repackaging or sale of these slides in any form, without written consent of the author, is prohibited.

The latest version of this PDF file, along with other supplemental material for the book, can be found at www.prenhall.com/recktenwald or web.cecs.pdx.edu/~gerry/nmm/.

Version 0.88 August 22, 2006

page 1

Primary Topics

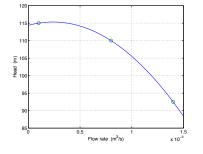
- Basic Concepts
- Gaussian Elimination
- Limitations on Numerical Solutions to Ax = b
- Factorization Methods
- Nonlinear Systems of Equations

**Basic Concepts** 

- Matrix Formulation
- Requirements for a Solution
- > Consistency
- ➤ The Role of rank(A)
- $\succ$  Formal Solution when A is  $n \times n$

# Pump Curve Model (1)

 $\ensuremath{\textbf{Objective:}}$  Find the coefficients of the quadratic equation that approximates the pump curve data.



# Model equation: $h = c_1 q^2 + c_2 q + c_3 \label{eq:hamiltonian}$

Write the model equation for three points on the curve. This gives three equations for the three unknowns  $c_1$ ,  $c_2$ , and  $c_3$ .

Points from the pump curve:

	$q ({ m m}^3/{ m s})$	$1 \times 10^{-4}$	$8 \times 10^{-4}$	$1.4 \times 10^{-3}$
-	h(m)	115	110	92.5

Pump Curve Model (2)

Substitute each pair of data points into the model equation

Rewrite in matrix form as

$1 \times 10^{-8}$	$1 \times 10^{-4}$		$\left\lceil c_1 \right\rceil$		[115]	
$64 \times 10^{-8}$	$8 \times 10^{-4}$	1	$c_2$	=	110	
$196 \times 10^{-8}$	$14 \times 10^{-4}$		$c_3$		92.5	

NMM: Solving Systems of Equations

page 5

Pump Curve Model (3)

Using more compact symbolic notation

NMM: Solving Systems of Equations

Ax = b

where

$$A = \begin{bmatrix} 1 \times 10^{-8} & 1 \times 10^{-4} & 1\\ 64 \times 10^{-8} & 8 \times 10^{-4} & 1\\ 196 \times 10^{-8} & 14 \times 10^{-4} & 1 \end{bmatrix},$$
$$x = \begin{bmatrix} c_1\\ c_2\\ c_3 \end{bmatrix}, \qquad b = \begin{bmatrix} 115\\ 110\\ 92.5 \end{bmatrix}.$$

Pump Curve Model (4)

In general, for any three (q, h) pairs the system is still Ax = b with

$$A = \begin{bmatrix} q_1^2 & q_1 & 1 \\ q_2^2 & q_2 & 1 \\ q_3^2 & q_3 & 1 \end{bmatrix}, \quad x = \begin{bmatrix} c_1 \\ c_2 \\ c_3 \end{bmatrix}, \quad b = \begin{bmatrix} h_1 \\ h_2 \\ h_3 \end{bmatrix}.$$

NMM: Solving Systems of Equations

page 4

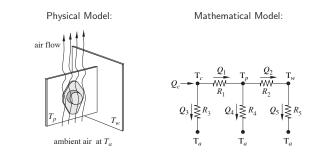
## Matrix Formulation

# Thermal Model of an IC Package (1)

## **Recommended Procedure**

- 1. Write the equations in natural form.
- 2. Identify unknowns, and order them.
- 3. Isolate the unknowns.
- 4. Write equations in matrix form.

**Objective:** Find the temperature of an integrated circuit (IC) package mounted on a heat spreader. The system of equations is obtained from a thermal resistive network model.



page 8

NMM: Solving Systems of Equations

page 9

NMM: Solving Systems of Equations

# Thermal Model of an IC Package (2)

#### 1. Write the equations in natural form:

Use resistive model of heat flow between nodes to get

$$Q_{1} = \frac{1}{R_{1}}(T_{c} - T_{p}) \qquad \qquad Q_{2} = \frac{1}{R_{2}}(T_{p} - T_{w})$$
$$Q_{3} = \frac{1}{R_{3}}(T_{c} - T_{a}) \qquad \qquad Q_{4} = \frac{1}{R_{4}}(T_{p} - T_{a})$$
$$Q_{2} = \frac{1}{R_{5}}(T_{w} - T_{a})$$
$$Q_{c} = Q_{1} + Q_{3} \qquad \qquad Q_{1} = Q_{2} + Q_{4}$$

# Thermal Model of an IC Package (3)

<b>2.</b> Identify unknowns, and order them: Unknowns are $Q_1$ , $Q_2$ , $Q_3$ , $Q_4$ , $T_c$ , $T_p$ , and	3. Isolate the Unknowns
$T_w$ . Thus,	$R_1 Q_1 - T_c + T_p = 0,$
$x = egin{bmatrix} Q_1 \ Q_2 \ Q_3 \ Q_4 \ T_c \ T_p \ T_w \end{bmatrix}$ .	$R_2Q_2 - T_p + T_w = 0,$
$\begin{vmatrix} \tilde{Q}_3 \end{vmatrix}$	$R_3Q_3 - T_c = -T_a,$
$x = \begin{bmatrix} Q_4 \\ T \end{bmatrix}$ .	$R_4Q_4 - T_p = -T_a,$
$\left  \begin{array}{c} T_{p} \\ T_{p} \end{array} \right $	$R_5Q_2 - T_w = -T_a,$
$\lfloor T_w \rfloor$	$Q_1 + Q_3 = Q_c,$
	$Q_1 - Q_2 - Q_4 = 0.$

# Thermal Model of an IC Package (4)

# 4. Write in Matrix Form

	$R_1$	0	0	0	-1	1	0	$\left[ Q_1 \right]$	[0]
	0	$R_2$	0	0	0	$1 \\ -1$	1	$Q_2$	0
	0	0	$R_3$	0	-1	0	0	$Q_3$	$\left -T_{a}\right $
	0	0	0	$R_4$	0	-1	0	$ Q_4  =$	$-T_a$
	0	$R_5$	0	0	0	0	-1	$T_c$	$\left -T_{a}\right $
	1	0	1	0	0	0	0	$T_p$	$Q_c$
	1	$^{-1}$	0	-1	0	0	0	$\begin{bmatrix} Q_1 \\ Q_2 \\ Q_3 \\ Q_4 \\ T_c \\ T_p \\ T_w \end{bmatrix} =$	0
1									

**Note:** The coefficient matrix has many more zeros than non-zeros. This is an example of a *sparse* matrix.

NMM: Solving Systems of Equations

then the system is said to be **consistent**.

If the system is consistent, an exact solution exists.

page 12

NMM: Solving Systems of Equations

Consistency
 The Role of rank(A)

4. Summary

3. Formal Solution when A is  $n \times n$ 

page 13

Consistency (2)

 $\operatorname{rank}(A)$  gives the number of linearly independent columns in A

 $[A \ b]$  is the *augmented* matrix formed by combining the *b* vector with the columns of *A*.

$$[A \ b] = \begin{bmatrix} a_{11} & a_{12} & \cdots & a_{1,n} \\ a_{21} & a_{22} & & a_{2,n} \\ \vdots & & \ddots & \vdots \\ a_{m,1} & a_{m,2} & \cdots & a_{n,n} \end{bmatrix} \begin{bmatrix} b_1 \\ b_2 \\ \vdots \\ \vdots \\ b_n \end{bmatrix}$$

If  $\operatorname{rank}([A\ b]) > \operatorname{rank}(A)$  then b does not lie in the column space of A. In other words, since  $[A\ b]$  has a larger set of basis vectors than A, and since the difference in the size of the basis set is solely due to the b vector, the b vector cannot be constructed from the column vectors of A.

# **Requirements for a Solution**

Consistency (1)

If an exact solution to Ax = b exists, b must lie in the column space of A. If it does,

# **Role of** rank(A)

# • If A is $m \times n$ , and z is an n-element column vector, then Az = 0 has a nontrivial solution only if the columns of A are linearly dependent<sup>1</sup>.

- In other words, the only solution to Az = 0 is z = 0 when A is full rank.
- Given the  $m \times n$  matrix A, the system Ax = b has a unique solution if the system is consistent and if rank(A) = n.

# Summary of Solution to Ax = b where A is $m \times n$

For the general case where A is  $m \times n$  and  $m \ge n$ ,

- If rank(A) = n and the system is consistent, the solution exists and it is unique.
- If rank(A) = n and the system is inconsistent, no solution exists.
- If rank(A) < n and the system is consistent, an infinite number of solutions exist.

If A is  $n \times n$  and rank(A) = n, then the system is consistent and the solution is unique.

NMM: Solving Systems of Equations

page 16

NMM: Solving Systems of Equations

page 17

Formal Solution when A is  $n \times n$ 

The formal solution to Ax = b is

 $x = A^{-1}b$ 

where A is  $n \times n$ .

If  $A^{-1}$  exists then A is said to be **nonsingular**.

If  $A^{-1}$  does not exist then A is said to be singular.

# Formal Solution when A is $n \times n$

If  $A^{-1}$  exists then

 $Ax = b \implies x = A^{-1}b$ 

but

Do not compute the solution to Ax = b by finding  $A^{-1}$ , and then multiplying b by  $A^{-1}$ !

We see:  $x = A^{-1}b$ 

We do: Solve Ax = b by Gaussian elimination or an equivalent algorithm

# Singularity of A

If an  $n \times n$  matrix, A, is singular then

- $\succ$  the columns of A are linearly dependent
- $\succ\,$  the rows of A are linearly dependent
- $\succ \ \mathrm{rank}(A) < n$
- $\succ \det(A) = 0$
- $\succ A^{-1}$  does not exist
- $\succ\,$  a solution to  $Ax=b\,$  may not exist
- $\succ\,$  If a solution to Ax=b exists, it is not unique

# Summary of Requirements for Solution of Ax = b

Given the  $n \times n$  matrix A and the  $n \times 1$  vector, b

- the solution to Ax = b exists and is unique for any b if and only if rank(A) = n.
- rank(A) = n automatically guarantees that the system is consistent.

NMM: Solving Systems of Equations

page 20

NMM: Solving Systems of Equations

page 21

Gaussian Elimination

- Solving Diagonal Systems
- Solving Triangular Systems
- Gaussian Elimination Without Pivoting
  - ▷ Hand Calculations
  - $\triangleright$  Cartoon Version
  - $\triangleright \ \ \mathsf{The} \ \mathsf{Algorithm}$
- Gaussian Elimination with Pivoting
  - $\,\vartriangleright\,$  Row or Column Interchanges, or Both
  - $\triangleright \ \ \mathsf{Implementation}$
- Solving Systems with the Backslash Operator

Solving Diagonal Systems (1)

The system defined by

A =	$\begin{bmatrix} 1 \\ 0 \\ 0 \end{bmatrix}$	$\begin{array}{c} 0 \\ 3 \\ 0 \end{array}$	$\begin{bmatrix} 0 \\ 0 \\ 5 \end{bmatrix}$	b =	$\begin{bmatrix} -1\\ 6\\ -15 \end{bmatrix}$
	Γu	0	5 J		[ -15 ]

# Solving Diagonal Systems (1)

The system defined by

 $A = \begin{bmatrix} 1 & 0 & 0 \\ 0 & 3 & 0 \\ 0 & 0 & 5 \end{bmatrix} \qquad b = \begin{bmatrix} -1 \\ 6 \\ -15 \end{bmatrix}$ 

is equivalent to

$$\begin{array}{rcrcrcrcrc} x_1 & = & -1 \\ & 3x_2 & = & 6 \\ & 5x_3 & = & -15 \end{array}$$

# Solving Diagonal Systems (1)

The system defined by

 $A = \begin{bmatrix} 1 & 0 & 0 \\ 0 & 3 & 0 \\ 0 & 0 & 5 \end{bmatrix} \qquad b = \begin{bmatrix} -1 \\ 6 \\ -15 \end{bmatrix}$ 

is equivalent to

solution is

$$x_1 = -1$$
  $x_2 = \frac{6}{3} = 2$   $x_3 = \frac{-15}{5} = -3$ 

NMM: Solving Systems of Equations

page 24

NMM: Solving Systems of Equations

page 25

Solving Diagonal Systems (2)

Algorithm 8.1

given A, bfor  $i = 1 \dots n$  $x_i = b_i/a_{i,i}$ end

#### In MATLAB:

>> A = ... % A is a diagonal matrix >> b = ... >> x = b./diag(A)

This is the only place where element-by-element division ( .\*) has anything to do with solving linear systems of equations.

NMM: Solving Systems of Equations

Triangular Systems (1)

The generic lower and upper triangular matrices are

$$L = \begin{bmatrix} l_{11} & 0 & \cdots & 0 \\ l_{21} & l_{22} & & 0 \\ \vdots & & \ddots & \vdots \\ l_{n1} & & \cdots & l_{nn} \end{bmatrix}$$

and

$$U = \begin{bmatrix} u_{11} & u_{12} & \cdots & u_{1n} \\ 0 & u_{22} & & u_{2n} \\ \vdots & & \ddots & \vdots \\ 0 & & \cdots & u_{nn} \end{bmatrix}$$

The triangular systems

$$Ly = b$$
  $Ux = c$ 

are easily solved by forward substitution and backward substitution, respectively

# Solving Triangular Systems (2)

$$A = \begin{bmatrix} -2 & 1 & 2\\ 0 & 3 & -2\\ 0 & 0 & 4 \end{bmatrix} \qquad b = \begin{bmatrix} 9\\ -1\\ 8 \end{bmatrix}$$

 $A = \begin{bmatrix} -2 & 1 & 2 \\ 0 & 3 & -2 \\ 0 & 0 & 4 \end{bmatrix} \qquad b = \begin{bmatrix} 9 \\ -1 \\ 8 \end{bmatrix}$ is equivalent to  $-2x_1 + x_2 + 2x_3 = 9$  $3x_2 + -2x_3 = -1$  $4x_3 = 8$ 

page 28

NMM: Solving Systems of Equations

page 29

Solving Triangular Systems (4)

$$A = \begin{bmatrix} -2 & 1 & 2 \\ 0 & 3 & -2 \\ 0 & 0 & 4 \end{bmatrix} \qquad b = \begin{bmatrix} 9 \\ -1 \\ 8 \end{bmatrix}$$
  
is equivalent to  
$$-2x_1 + x_2 + 2x_3 = 9$$
$$3x_2 + -2x_3 = -1$$
$$4x_3 = 8$$

Solve in backward order (last equation is solved first)

$$x_3 = \frac{8}{4} = 2$$

Solving Triangular Systems (5)

$$A = \begin{bmatrix} -2 & 1 & 2 \\ 0 & 3 & -2 \\ 0 & 0 & 4 \end{bmatrix} \qquad b = \begin{bmatrix} 9 \\ -1 \\ 8 \end{bmatrix}$$
$$-2x_1 + x_2 + 2x_3 = 9$$
$$3x_2 + -2x_3 = -1$$
$$4x_3 = 8$$

Solve in backward order (last equation is solved first)

$$x_3 = \frac{8}{4} = 2$$
  $x_2 = \frac{1}{3}(-1+2x_3) = \frac{3}{3} = 1$ 

NMM: Solving Systems of Equations

NMM: Solving Systems of Equations

is equivalent to

# Solving Triangular Systems (6)

 $A = \begin{bmatrix} -2 & 1 & 2 \\ 0 & 3 & -2 \\ 0 & 0 & 4 \end{bmatrix} \qquad b = \begin{bmatrix} 9 \\ -1 \\ 8 \end{bmatrix}$  is equivalent to $-2x_1 + x_2 + 2x_3 = 9$  $3x_2 + -2x_3 = -1$ 

$$3x_2 + -2x_3 = -4x_3 = -4x_3$$

Solve in backward order (last equation is solved first)

$$x_{3} = \frac{8}{4} = 2 \qquad \qquad x_{2} = \frac{1}{3}(-1+2x_{3}) = \frac{3}{3} = 1$$
$$x_{1} = \frac{1}{-2}(9-x_{2}-2x_{3}) = \frac{4}{-2} = -2$$

8

NMM: Solving Systems of Equations

page 32

# Solving Triangular Systems (7)

Solving for  $x_n, x_{n-1}, \ldots, x_1$  for an upper triangular system is called **backward** substitution.

#### Algorithm 8.2

given  $U, \, b$   $x_n = b_n/u_{nn}$  for  $i = n - 1 \dots 1$   $s = b_i$  for  $j = i + 1 \dots n$   $s = s - u_{i,j}x_j$  end  $x_i = s/u_{i,i}$  end

NMM: Solving Systems of Equations

page 33

#### Solving Triangular Systems (8)

Solving for  $x_1, x_2, \ldots, x_n$  for a lower triangular system is called **forward substitution**.

#### Algorithm 8.3

given  $L, \, b$   $x_1 = b_1/\ell_{11}$ for  $i = 2 \dots n$   $s = b_i$ for  $j = 1 \dots i - 1$   $s = s - \ell_{i,j}x_j$ end  $x_i = s/\ell_{i,i}$ end

Using forward or backward substitution is sometimes referred to as performing a **triangular solve**.

Gaussian Elimination

Goal is to transform an arbitrary, square system into the equivalent upper triangular system so that it may be easily solved with backward substitution.

The formal solution to Ax = b, where A is an  $n \times n$  matrix is

 $x = A^{-1}b$ 

In MATLAB:

>> A = ... >> b = ... >> x = A\b

page 35

#### Gaussian Elimination — Hand Calculations (1)

Solve

$$x_1 + 3x_2 = 5$$
$$2x_1 + 4x_2 = 6$$

Subtract 2 times the first equation from the second equation

$$x_1 + 3x_2 = 5$$
$$-2x_2 = -4$$

This equation is now in triangular form, and can be solved by backward substitution.

# Gaussian Elimination — Hand Calculations (2)

The elimination phase transforms the matrix and right hand side to an equivalent system

The two systems have the same solution. The right hand system is upper triangular.

Solve the second equation for  $x_2$ 

$$x_2 = \frac{-4}{-2} = 2$$

Substitute the newly found value of  $x_2$  into the first equation and solve for  $x_1$ .

$$x_1 = 5 - (3)(2) = -1$$

NMM: Solving Systems of Equations

page 37

# Gaussian Elimination — Hand Calculations (3)

When performing Gaussian Elimination by hand, we can avoid copying the  $\boldsymbol{x}_i$  by using a shorthand notation.

For example, to solve:

NMM: Solving Systems of Equations

$$A = \begin{bmatrix} -3 & 2 & -1 \\ 6 & -6 & 7 \\ 3 & -4 & 4 \end{bmatrix} \qquad b = \begin{bmatrix} -1 \\ -7 \\ -6 \end{bmatrix}$$

Form the *augmented* system

$$\tilde{A} = \begin{bmatrix} A & b \end{bmatrix} = \begin{bmatrix} -3 & 2 & -1 & | & -1 \\ 6 & -6 & 7 & | & -7 \\ 3 & -4 & 4 & | & -6 \end{bmatrix}$$

The vertical bar inside the augmented matrix is just a reminder that the last column is the  $\boldsymbol{b}$  vector.

page 36

# $\label{eq:Gaussian Elimination} \textbf{H} \textbf{H} \textbf{and Calculations} ~~ (4)$

Add 2 times row 1 to row 2, and add (1 times) row 1 to row 3  $\,$ 

$$\tilde{A}_{(1)} = \begin{bmatrix} -3 & 2 & -1 & | & -1 \\ 0 & -2 & 5 & | & -9 \\ 0 & -2 & 3 & | & -7 \end{bmatrix}$$

Subtract (1 times) row 2 from row 3

	<b>□</b> -3	2	-1	$\begin{bmatrix} -1\\ -9\\ 2 \end{bmatrix}$
$\tilde{A}_{(2)} =$	0	-2	5	-9
	0	0	-2	2

# Gaussian Elimination — Hand Calculations (5)

The transformed system is now in upper triangular form

$$\tilde{A}_{(2)} = \begin{bmatrix} -3 & 2 & -1 & | & -1 \\ 0 & -2 & 5 & | & -9 \\ 0 & 0 & -2 & | & 2 \end{bmatrix}$$

Solve by back substitution to get

$$x_{3} = \frac{2}{-2} = -1$$

$$x_{2} = \frac{1}{-2}(-9 - 5x_{3}) = 2$$

$$x_{1} = \frac{1}{-3}(-1 - 2x_{2} + x_{3}) = 2$$

NMM: Solving Systems of Equations

page 40

# Gaussian Elimination — Cartoon Version (1)

Start with the augmented system

$\int x$	x	x	x	x
x	x	x	x	x
x	x	x	x	x
$\lfloor x \rfloor$	x	x	x	$x_{-}$

The xs represent numbers, they are not necessarily the same values.

Begin elimination using the first row as the *pivot row* and the first element of the first row as the pivot element

[	x	x	x	x	x
	x	x	x	x	x
	x	x	x	x	x
	x	x	x	x	x

NMM: Solving Systems of Equations

page 41

# Gaussian Elimination — Cartoon Version (2)

Eliminate elements under the pivot element in the first column.  $x^\prime$  indicates a value that has been changed once.

-

# Gaussian Elimination — Cartoon Version (3)

The pivot element is now the diagonal element in the second row. Eliminate elements under the pivot element in the second column.  $x^{\prime\prime}$  indicates a value that has been changed twice.

$$\begin{bmatrix} x & x & x & x & x \\ 0 & x' & x' & x' & x' \\ 0 & x' & x' & x' & x' \\ 0 & x' & x' & x' & x' \end{bmatrix} \longrightarrow \begin{bmatrix} x & x & x & x & x \\ 0 & x' & x' & x' & x' \\ 0 & 0 & x'' & x'' & x'' \\ 0 & x' & x' & x' & x' \end{bmatrix} \longrightarrow \begin{bmatrix} x & x & x & x & x \\ 0 & x' & x' & x' & x' & x' \\ 0 & 0 & x'' & x'' & x'' \\ 0 & 0 & x'' & x'' & x'' \\ 0 & 0 & x'' & x'' & x'' \end{bmatrix}$$

# Gaussian Elimination — Cartoon Version (4)

The pivot element is now the diagonal element in the third row. Eliminate elements under the pivot element in the third column.  $x^{\prime\prime\prime}$  indicates a value that has been changed three times.

-

-

$$\begin{bmatrix} x & x & x & x & x \\ 0 & x' & x' & x' & x' \\ 0 & 0 & \boxed{x''} & x'' & x'' \\ 0 & 0 & x'' & x'' & x'' \end{bmatrix} \longrightarrow \begin{bmatrix} x & x & x & x & x \\ 0 & x' & x' & x' & x' \\ 0 & 0 & \boxed{x''} & x'' & x'' \\ 0 & 0 & 0 & x''' & x''' \end{bmatrix}$$

# Gaussian Elimination — Cartoon Version (5)

#### Summary

- Gaussian Elimination is an orderly process of transforming an augmented matrix into an equivalent upper triangular form.
- The elimination operation is

$$\tilde{a}_{kj} = \tilde{a}_{kj} - (\tilde{a}_{ki}/\tilde{a}_{ii})\tilde{a}_{ij}$$

- · Elimination requires three nested loops.
- The result of the elimination phase is represented by the image below.

 -					E					
x	x	x	x	x	x	x	x	x	x	
x	x	x	x	x	0	x'	x' x''	x'	$\begin{array}{c} x' \\ x'' \end{array}$	
x	x	x	x	x	 0	0	$x^{\prime\prime}$	x''	$x^{\prime\prime}$	
x	x	x	x	x	0	0	0	$x^{\prime\prime\prime}$	$x^{\prime\prime\prime}$	

NMM: Solving Systems of Equations

page 45

NMM: Solving Systems of Equations

# **Gaussian Elimination Algorithm**

#### Algorithm 8.4

form  $\tilde{A} = \begin{bmatrix} A & b \end{bmatrix}$ 

for i = 1 ... n - 1for  $k = i + 1 \dots n$ for  $j = i \dots n + 1$  $\tilde{a}_{kj} = \tilde{a}_{kj} - (\tilde{a}_{ki}/\tilde{a}_{ii})\tilde{a}_{ij}$ end end end

GEshow: The GEshow function in the NMM toolbox uses Gaussian elimination to solve a system of equations. GEshow is intended for demonstration purposes only.

NMM: Solving Systems of Equations

page 46

page 44

The Need for Pivoting (1)

Solve:

A =	2	4	-2	-2]		$\begin{bmatrix} -4\\5\\7\\7\end{bmatrix}$
4 —	1	2	4	-3	h	5
$A \equiv$	-3	-3	8	-2	$b \equiv$	7
	[-1]	1	6	-3		

Note that there is nothing "wrong" with this system. A is full rank. The solution exists and is unique.

Form the augmented system.

	2	4	-2	$^{-2}$	-4
	1	2	4	-3	5
ĺ	-3	-3	8	-2	7
	$^{-1}$	1	6	-3	7

#### NMM: Solving Systems of Equations

page 48

NMM: Solving Systems of Equations

Another zero has appear in the pivot position. Swap row 3 and row 4.

2	4	-2	$^{-2}$	-4
0	3	5	$^{-4}$	5
0	0	5	$-2 \\ -4 \\ -2 \\ 1$	7
$\begin{bmatrix} 2\\0\\0\\0 \end{bmatrix}$	0	0	$^{-1}$	$\left  -4 \right $

The augmented system is now ready for backward substitution.

The Need for Pivoting (4)

NMM: Solving Systems of Equations

The next stage of Gaussian elimination will not work because there is a zero in the pivot location,  $\tilde{a}_{22}$ .

# Swap second and fourth rows of the augmented matrix.

[ 2	4	-2	$^{-2}$	-4
$\begin{bmatrix} 2\\0\\0\\0 \end{bmatrix}$	$\frac{3}{3}$	$5\\5$	-4	5
0	3	5	-5	1
0	0	5	$^{-2}$	7

Continue with elimination: subtract (1 times) row 2 from row 3.

ſ	2	4	-2	-2	-47
	0	3	5	-4	$     \begin{array}{c}       -4 \\       5 \\       -4 \\       7     \end{array}   $
	0	0	0	-1	-4
	0 0	0	5	-2	7

```
NMM: Solving Systems of Equations
```

page 49

page 51

# **Pivoting Strategies**

Partial Pivoting: Exchange only rows

- > Exchanging rows does not affect the order of the  $x_i$
- $\succ$  For increased numerical stability, make sure the largest possible pivot element is used.
- This requires searching in the partial column below the pivot element.
- ➤ Partial pivoting is usually sufficient.

# The Need for Pivoting (2)

Subtract 1/2 times the first row from the second row, add 3/2 times the first row to the third row, add 1/2 times the first row to the fourth row.

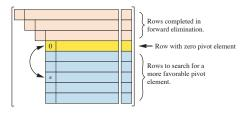
The result of these operations is:

2	4 0 3 3	-2	$-2 \\ -2 \\ -5 \\ -4$	$\begin{vmatrix} -4 \\ 7 \end{vmatrix}$
0	0	5	-2	7
0	3	5	-5	1
0	3	5	-4	5

The Need for Pivoting (3)

# Partial Pivoting

To avoid division by zero, swap the row having the zero pivot with one of the rows below it.



To minimize the effect of roundoff, always choose the row that puts the largest pivot element on the diagonal, i.e., find  $i_p$  such that  $|a_{i_p,i}| = \max(|a_{k,i}|)$  for  $k = i, \ldots, n$ 

NMM: Solving Systems of Equations

page 52

# **Pivoting Strategies (2)**

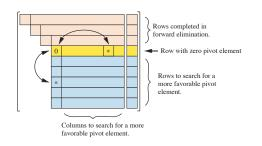
Full (or Complete) Pivoting: Exchange both rows and columns

- $\succ$  Column exchange requires changing the order of the  $x_i$
- ➤ For increased numerical stability, make sure the largest possible pivot element is used. This requires searching in the pivot row, and in all rows below the pivot row, starting the pivot column.
- ➤ Full pivoting is less susceptible to roundoff, but the increase in stability comes at a cost of more complex programming (not a problem if you use a library routine) and an increase in work associated with searching and data movement.

NMM: Solving Systems of Equations

page 53

Full Pivoting



Gauss Elimination with Partial Pivoting

#### Algorithm 8.5

```
form \tilde{A} = [A \ b]
for i = 1 \dots n - 1
find i_p such that
\max(|\tilde{a}_{ipi}|) \ge \max(|\tilde{a}_{ki}|) for k = i \dots n
exchange row i_p with row i
for k = i + 1 \dots n
for j = i \dots n + 1
\tilde{a}_{k,j} = \tilde{a}_{k,j} - (\tilde{a}_{k,i}/\tilde{a}_{i,i})\tilde{a}_{i,j}
end
end
end
```

NMM: Solving Systems of Equations

# Gauss Elimination with Partial Pivoting

# The Backslash Operator (1)

**GEshow:** The GEshow function in the NMM toolbox uses naive Gaussian elimination without pivoting to solve a system of equations.

**GEpivshow:** The GEpivshow function in the NMM toolbox uses Gaussian elimination with partial pivoting to solve a system of equations. GEpivshow is intended for demonstration purposes only.

GEshow and GEpivshow are for demonstration purposes only. They are also a convenient way to check your hand calculations.

Consider the scalar equation

 $5x = 20 \qquad \Longrightarrow \qquad x = (5)^{-1}20$ 

The extension to a system of equations is, of course

 $Ax = b \implies x = A^{-1}b$ 

where  $A^{-1}b$  is the formal solution to Ax = b

In  $\operatorname{Matlab}$  notation the system is solved with

x = A b

NMM: Solving Systems of Equations

page 56

NMM: Solving Systems of Equations

page 57

#### The Backslash Operator (2)

Given an  $n \times n$  matrix A, and an  $n \times 1$  vector b the \ operator performs a sequence of tests on the A matrix. MATLAB attempts to solve the system with the method that gives the least roundoff and the fewest operations.

When A is an  $n\times n$  matrix:

- 1. MATLAB examines A to see if it is a permutation of a triangular system If so, the appropriate triangular solve is used.
- MATLAB examines A to see if it appears to be symmetric and positive definite. If so, MATLAB attempts a Cholesky factorization and two triangular solves.
- 3. If the Cholesky factorization fails, or if A does not appear to be symmetric, MATLAB attempts an LU factorization and two triangular solves.

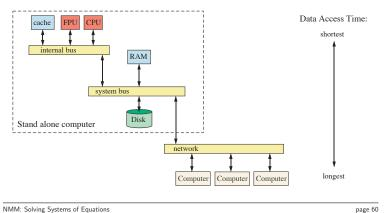
NMM: Solving Systems of Equations

Limits on Numerical Solution to Ax = b

# Machine Limitations

- RAM requirements grow as  $\mathcal{O}(n^2)$
- flop count grows as  $\mathcal{O}(n^3)$
- The time for data movement is an important speed bottleneck on modern systems

# Limits on Numerical Solution to Ax = b



# Computer Architecture Affecting the Speed of Data Access (a highly simplified view)

# Limits of Floating Point Arithmetic

- Exact singularity
- Effect of perturbations to b
- Effect of perturbations to A
- The condition number

NMM: Solving Systems of Equations

page 61

# Geometric Interpretation of Singularity (1)

Consider a  $2\times 2$  system describing two lines that intersect

$$y = -2x + 6$$
$$y = \frac{1}{2}x + 1$$

The matrix form of this equation is

$$\begin{bmatrix} 2 & 1 \\ -1/2 & 1 \end{bmatrix} \begin{bmatrix} x_1 \\ x_2 \end{bmatrix} = \begin{bmatrix} 6 \\ 1 \end{bmatrix}$$

The equations for two parallel but not intersecting lines are

$$\begin{bmatrix} 2 & 1 \\ 2 & 1 \end{bmatrix} \begin{bmatrix} x_1 \\ x_2 \end{bmatrix} = \begin{bmatrix} 6 \\ 5 \end{bmatrix}$$

Here the coefficient matrix is singular (rank(A) = 1), and the system is inconsistent

NMM: Solving Systems of Equations

Geometric Interpretation of Singularity  $\left(2\right)$ 

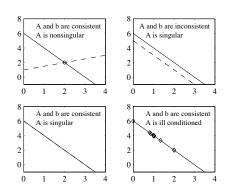
The equations for two parallel and coincident lines are

$$\begin{bmatrix} 2 & 1 \\ 2 & 1 \end{bmatrix} \begin{bmatrix} x_1 \\ x_2 \end{bmatrix} = \begin{bmatrix} 6 \\ 6 \end{bmatrix}$$

The equations for two nearly parallel lines are

$$\begin{bmatrix} 2 & 1 \\ 2+\delta & 1 \end{bmatrix} \begin{bmatrix} x_1 \\ x_2 \end{bmatrix} = \begin{bmatrix} 6 \\ 6+\delta \end{bmatrix}$$

# Geometric Interpretation of Singularity (3)



NMM: Solving Systems of Equations

page 64

# Effect of Perturbations to b

Consider the solution of a  $2\times 2$  system where

 $b = \begin{bmatrix} 1\\ 2/3 \end{bmatrix}$ 

One expects that the exact solutions to

$$Ax = \begin{bmatrix} 1\\ 2/3 \end{bmatrix}$$
 and  $Ax = \begin{bmatrix} 1\\ 0.6667 \end{bmatrix}$ 

will be different. Should these solutions be a lot different or a little different?

NMM: Solving Systems of Equations

page 65

# Effect of Perturbations to b

Perturb b with  $\delta b$  such that

The perturbed system is

 $A(x + \delta x_b) = b + \delta b$  $A\delta x_b = \delta b$ 

 $\frac{\|\delta b\|}{\|b\|} \ll 1,$ 

The perturbations satisfy

Analysis shows (see next two slides for proof) that

$$\frac{\|\delta x_b\|}{\|x\|} \le \|A\| \|A^{-1}\| \frac{\|\delta b\|}{\|b\|}$$

Thus, the effect of the perturbation is small only if  $||A|| ||A^{-1}||$  is small.

$$\frac{\|\delta x_b\|}{\|x\|} \ll 1$$
 only if  $\|A\| \|A^{-1}\| \sim 1$ 

NMM: Solving Systems of Equations

page 66

Effect of Perturbations to b (Proof)

Let  $x + \delta x_b$  be the *exact* solution to the perturbed system

$$A(x + \delta x_b) = b + \delta b \tag{1}$$

Expand

 $Ax + A\delta x_b = b + \delta b$  Subtract Ax from left side and b from right side since Ax = b

 $A\delta x_b = \delta b$ 

Left multiply by  $A^{-1}$ 

$$\delta x_b = A^{-1} \delta b$$

NMM: Solving Systems of Equations

(2)

# Effect of Perturbations to b (Proof, p. 2)

Take norm of equation (2)			
$\ \delta x_b\  = \ A^{-1}  \delta b\ $ Applying consistency requirement of matrix norms			
	$\ \delta x\  \leq \ A^{-1}\  \ \delta b\ $	(3)	
Similarly, $Ax = b$ gives $  b   =   Ax  $ , and			
	$\ b\  \leq \ A\  \ x\ $	(4)	
Rearrangement of equation (4) yields			
	$\frac{1}{\ x\ } \le \frac{\ A\ }{\ b\ }$	(5)	

NMM: Solving Systems of Equations

page 68

# Effect of Perturbations to b (Proof)

Multiply Equation (4) by Equation (3) to get

$$\frac{\|\delta x_b\|}{\|x\|} \le \|A\| \|A^{-1}\| \frac{\|\delta b\|}{\|b\|} \tag{6}$$

Summary:  
If 
$$x + \delta x_b$$
 is the *exact* solution to the perturbed system  
 $A(x + \delta x_b) = b + \delta b$   
then  

$$\frac{\|\delta x_b\|}{\|x\|} \le \|A\| \|A^{-1}\| \frac{\|\delta b\|}{\|b\|}$$

NMM: Solving Systems of Equations

page 69

# Effect of Perturbations to A

Perturb A with  $\delta A$  such that

 $\frac{\|\delta A\|}{\|A\|} \ll 1,$ 

The perturbed system is

$$(A + \delta A)(x + \delta x_A) = b$$

Analysis shows that

$$\frac{\|\delta x_A\|}{\|x+\delta x_A\|} \le \|A\| \|A^{-1}\| \frac{\|\delta A\|}{\|A\|}$$

Thus, the effect of the perturbation is small only if  $||A|| ||A^{-1}||$  is small.

$$\frac{\|\delta x_A\|}{\|x+\delta x_A\|} \ll 1 \quad \text{only if} \quad \|A\| \|A^{-1}\| \sim 1$$

NMM: Solving Systems of Equations

page 70

# Effect of Perturbations to both $\boldsymbol{A}$ and $\boldsymbol{b}$

Perturb both A with  $\delta A$  and b with  $\delta b$  such that

$$\frac{\|\delta A\|}{\|A\|} \ll 1 \quad \text{and} \quad \frac{\|\delta b\|}{\|b\|} \ll 1$$

The perturbation satisfies

$$(A + \delta A)(x + \delta x) = b + \delta b$$

Analysis shows that

$$\frac{\|\delta x\|}{\|x+\delta x\|} \leq \frac{\|A\| \|A^{-1}\|}{1-\|A\| \|A^{-1}\| \frac{\|\delta A\|}{\|A\|}} \left[ \frac{\|\delta A\|}{\|A\|} + \frac{\|\delta b\|}{\|b\|} \right]$$

Thus, the effect of the perturbation is small only if  $||A|| ||A^{-1}||$  is small.

$$\frac{\|\delta x\|}{\|x+\delta x\|} \ll 1 \quad \text{only if} \quad \|A\| \|A^{-1}\| \sim 1$$

NMM: Solving Systems of Equations

page 71

#### Condition number of A

#### The condition number

$$\kappa(A) \equiv \|A\| \|A^{-1}\|$$

indicates the sensitivity of the solution to perturbations in A and b. The condition number can be measured with any p-norm.

The condition number is always in the range

$$1 \le \kappa(A) \le \infty$$

- $\succ \kappa(A)$  is a mathematical property of A
- > Any algorithm will produce a solution that is sensitive to perturbations in A and b if  $\kappa(A)$  is large.
- $\succ$  In exact math a matrix is either singular or non-singular.  $\kappa(A)=\infty$  for a singular matrix
- >  $\kappa(A)$  indicates how close A is to being *numerically* singular.
- > A matrix with large  $\kappa$  is said to be **ill-conditioned**

NMM: Solving Systems of Equations

page 72

# **Computational Stability**

In Practice, applying Gaussian elimination with partial pivoting and back substitution to Ax = b gives the exact solution,  $\hat{x}$ , to the nearby problem

 $(A+E)\hat{x} = b$  where  $||E||_{\infty} \le \varepsilon_m ||A||_{\infty}$ 

Gaussian elimination with partial pivoting and back substitution "gives exactly the right answer to nearly the right question."

— Trefethen and Bau

NMM: Solving Systems of Equations

page 73

#### **Computational Stability**

An algorithm that gives the exact answer to a problem that is near to the original problem is said to be **backward stable**. Algorithms that are not backward stable will tend to amplify roundoff errors present in the original data. As a result, the solution produced by an algorithm that is not backward stable will not necessarily be the solution to a problem that is close to the original problem.

Gaussian elimination without partial pivoting is not backward stable for arbitrary  $A.\$  If A is symmetric and positive definite, then Gaussian elimination without pivoting in backward stable.

#### The Residual

Let  $\hat{x}$  be the numerical solution to Ax = b.  $\hat{x} \neq x$  (x is the exact solution) because of roundoff.

The **residual** measures how close  $\hat{x}$  is to satisfying the original equation

$$r = b - A\hat{x}$$

It is not hard to show that

$$\frac{|\hat{x} - x||}{\|\hat{x}\|} \leq \kappa(A) \frac{\|r\|}{\|b\|}$$

Small ||r|| does not guarantee a small  $||\hat{x} - x||$ .

If  $\kappa(A)$  is large the  $\hat{x}$  returned by Gaussian elimination and back substitution (or any other solution method) is not guaranteed to be anywhere near the true solution to Ax=b.

# Rules of Thumb (1)

- > Applying Gaussian elimination with partial pivoting and back substitution to Ax = b yields a numerical solution  $\hat{x}$  such that the residual vector  $r = b A\hat{x}$  is small even if the  $\kappa(A)$  is large.
- > If A and b are stored to machine precision  $\varepsilon_m$ , the numerical solution to Ax = b by any variant of Gaussian elimination is correct to d digits where

$$d = |\log_{10}(\varepsilon_m)| - \log_{10}(\kappa(A))$$

# Rules of Thumb (2)

 $d = |\log_{10}(\varepsilon_m)| - \log_{10}(\kappa(A))$ 

#### Example:

 $M_{\rm ATLAB}$  computations have  $\varepsilon_m\approx 2.2\times 10^{-16}.$  For a system with  $\kappa(A)\sim 10^{10}$  the elements of the solution vector will have

$$d = |\log_{10}(2.2 \times 10^{-16})| - \log_{10} (10^{10})$$
  
= 16 - 11  
= 5

correct digits

NMM: Solving Systems of Equations

page 76

NMM: Solving Systems of Equations

page 77

#### Summary of Limits to Numerical Solution of Ax = b

- 1.  $\kappa(A)$  indicates how close A is to being numerically singular
- 2. If  $\kappa(A)$  is "large", A is **ill-conditioned** and *even the best* numerical algorithms will produce a solution,  $\hat{x}$  that cannot be guaranteed to be close to the true solution, x
- 3. In practice, Gaussian elimination with partial pivoting and back substitution produces a solution with a small residual

 $r = b - A\hat{x}$ 

even if  $\kappa(A)$  is large.

#### Factorization Methods

- LU factorization
- Cholesky factorization
- Use of the backslash operator

#### LU Factorization (1)

Find L and U such that

$$A = LU$$

and L is lower triangular, and U is upper triangular.

$$L = \begin{bmatrix} 1 & 0 & \cdots & 0 \\ \ell_{2,1} & 1 & 0 & 0 \\ \ell_{3,1} & \ell_{3,2} & 1 & 0 \\ \vdots & \vdots & \ddots & \vdots \\ \ell_{n,1} & \ell_{n,2} & \cdots & \ell n - 1, n & 1 \end{bmatrix}$$
$$U = \begin{bmatrix} u_{1,1} & u_{1,2} & u_{1,3} & \cdots & u_{1,n} \\ 0 & u_{2,2} & u_{2,3} & \cdots & u_{2,n} \\ 0 & 0 & \ddots & \ddots & \vdots \\ \vdots & \vdots & u_{n-1,n} \\ 0 & 0 & & u_{n,n} \end{bmatrix}$$

Since L and U are triangular, it is easy to apply their inverses.

NMM: Solving Systems of Equations

page 80

# LU Factorization (2)

Since L and U are triangular, it is easy to apply their inverses. Consider the solution to Ax = b.

$$A = LU \Longrightarrow (LU)x = b$$

Regroup, matrix multiplication is associative

$$L(Ux) = b$$

Let Ux = y, then

Ly = bSince L is triangular it is easy (without Gaussian elimination) to compute

 $y = L^{-1}b$ 

This expression should be interpreted as "Solve Ly = b with a forward substitution."

NMM: Solving Systems of Equations

page 81

LU Factorization (3)

Now, since  $\boldsymbol{y}$  is known, solve for  $\boldsymbol{x}$ 

 $x = U^{-1}y$ 

which is interpreted as "Solve Ux = y with a backward substitution."

#### LU Factorization (4)

Algorithm 8.6 Solve Ax = b with LU factorization

Factor $A$ into $L$ and $U$	
Solve $Ly = b$ for $y$	use forward substitution
Solve $Ux = y$ for $x$	use backward substitution

# The Built-in lu Function

- $\bullet\,$  Refer to luNopiv and luPiv functions in the NMM toolbox for expository implementations of LU factorization
- Use the built-in lu function for routine work

# Cholesky Factorization (1)

- A must be symmetric and positive definite (SPD)
- For SPD matrices, pivoting is not required
- Cholesky factorization requires one half as many flops as LU factorization. Since pivoting is not required, Cholesky factorization will be more than twice as fast as LU factorization since data movement is avoided.
- Refer to the Cholesky function in NMM Toolbox for a view of the algorithm
- Use built-in chol function for routine work

NMM: Solving Systems of Equations

page 84

NMM: Solving Systems of Equations

page 85

# Backslash Redux

The  $\$  operator examines the coefficient matrix before attempting to solve the system.

\ uses:

- $\bullet\,$  A triangular solve if A is triangular, or a permutation of a triangular matrix
- Cholesky factorization and triangular solves if A is symmetric and the diagonal elements of A are positive (and if the subsequent Cholesky factorization does not fail.)
- $\bullet\,$  LU factorization if A is square and the preceding conditions are not met.
- QR factorization to obtain the least squares solution if A is not square.

# Nonlinear Systems of Equations

The system of equations

Ax = b

is nonlinear if A = A(x) or b = b(x)

# Characteristics of nonlinear systems

- Solution requires iteration
- Each iteration involves the work of solving a related *linearized* system of equations
- For strongly nonlinear systems it may be difficult to get the iterations to converge
- Multiple solutions might exist

# Nonlinear Systems of Equations

Example: Intersection of a parabola and a line

$$y = \alpha x + \beta$$
$$y = x^{2} + \sigma x + \tau$$

or, using  $x_1 = x$ ,  $x_2 = y$ 

$$\alpha x_1 - x_2 = -\beta$$
$$(x_1 + \sigma)x_1 - x_2 = -\tau$$

which can be expressed in matrix notation as

$$\begin{bmatrix} \alpha & -1 \\ x_1 + \sigma & -1 \end{bmatrix} \begin{bmatrix} x_1 \\ x_2 \end{bmatrix} = \begin{bmatrix} -\beta \\ -\tau \end{bmatrix}$$

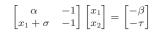
The coefficient matrix,  $\boldsymbol{A}$  depends on  $\boldsymbol{x}$ 

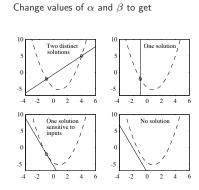
NMM: Solving Systems of Equations

page 88

# Nonlinear Systems of Equations

Graphical Interpretation of solutions to:





NMM: Solving Systems of Equations

page 89

Newton's Method for Nonlinear Systems (1)

Given

Ax = b

f = Ax - b

where A is  $n\times n,$  write

Note: f = -r

The solution is obtained when

$$f(x) = \begin{bmatrix} f_1(x_1, x_2, \dots, x_n)) \\ f_2(x_1, x_2, \dots, x_n)) \\ \vdots \\ f_n(x_1, x_2, \dots, x_n)) \end{bmatrix} = \begin{bmatrix} 0 \\ 0 \\ \vdots \\ 0 \end{bmatrix}$$

Newton's Method for Nonlinear Systems  $\ensuremath{\scriptscriptstyle(2)}$ 

 $x^{(k+1)} = x^{(k)} + \Delta x^{(k)}$ 

 $f(x^{(k+1)}) = 0$ 

Let  $x^{(k)}$  be the guess at the solution for iteration k Look for  $\Delta x^{(k)}$ 

so that

Expand f with the multidimensional Taylor Theorem

$$\begin{split} f(x^{(k+1)}) &= f(x^{(k)}) + f'(x^{(k)}) \Delta x^{(k)} \\ &+ \mathcal{O}\left( \left\| \Delta x^{(k)} \right\|^2 \right) \end{split}$$

NMM: Solving Systems of Equations

NMM: Solving Systems of Equations

page 90

# Newton's Method for Nonlinear Systems (3)

# $f'(x^{(k)})$ is the Jacobian of the system of equations

$$f'(x) \equiv J(x) = \begin{bmatrix} \frac{\partial f_1}{\partial x_1} & \frac{\partial f_1}{\partial x_2} & \dots & \frac{\partial f_1}{\partial x_n} \\ \frac{\partial f_2}{\partial x_1} & \frac{\partial f_2}{\partial x_2} & \dots & \frac{\partial f_3}{\partial x_n} \\ \vdots & & \ddots & \\ \frac{\partial f_n}{\partial x_1} & \frac{\partial f_n}{\partial x_2} & \dots & \frac{\partial f_n}{\partial x_n} \end{bmatrix}$$

Neglect the higher order terms in the Taylor expansion

$$f(x^{(k+1)}) = f(x^{(k)}) + J(x^{(k)})\Delta x^{(k)}$$

NMM: Solving Systems of Equations

page 92

page 94

# Newton's Method for Nonlinear Systems (4)

Now, assume that we can find the  $\Delta x^{(k)}$  that gives  $f(x^{(k+1)})=0$ 

 $0 = f(x^{(k)}) + J(x^{(k)})\Delta x^{(k)} \implies J(x^{(k)})\Delta x^{(k)} = -f(x^{(k)})$ 

The essence of Newton's method for systems of equations is

Make a guess at x
 Evaluate f
 If ||f|| is small enough, stop
 Evaluate J
 solve J Δx = -f for Δx
 update: x ← x + Δx
 Go back to step 2

NMM: Solving Systems of Equations

page 93

Newton's Method for Nonlinear Systems (5)

Example: Intersection of a line and parabola

$$y = \alpha x + \beta$$
$$y = x^2 + \sigma x + \tau$$

Recast as

or

$$f = \begin{bmatrix} \alpha x_1 - x_2 + \beta \\ x_1^2 + \sigma x_1 - x_2 + \tau \end{bmatrix} = \begin{bmatrix} 0 \\ 0 \end{bmatrix}$$

 $x_1^2 + \sigma x_1 - x_2 + \tau = 0$ 

 $\alpha x_1 - x_2 + \beta = 0$ 

N

# Newton's Method for Nonlinear Systems (6)

Evaluate each term in the Jacobian

$$\frac{\partial f_1}{\partial x_1} = \alpha \qquad \qquad \frac{\partial f_1}{\partial x_2} = -1$$
$$\frac{\partial f_2}{\partial x_1} = 2x_1 + \sigma \qquad \qquad \frac{\partial f_2}{\partial x_2} = -1$$

 $J = \begin{bmatrix} \alpha & -1 \\ (2x_1 + \sigma) & -1 \end{bmatrix}$ 

therefore